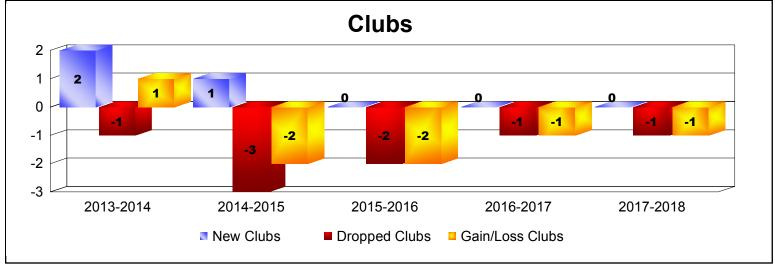
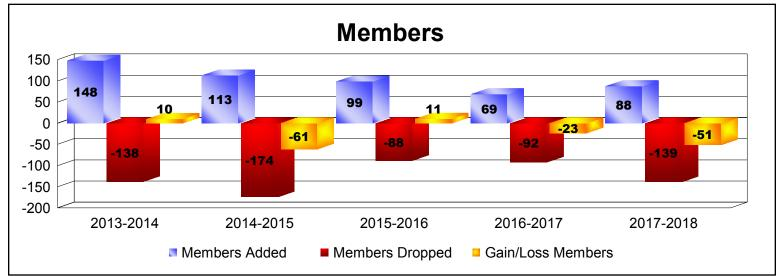
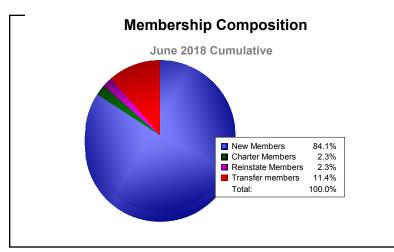
District 7 N

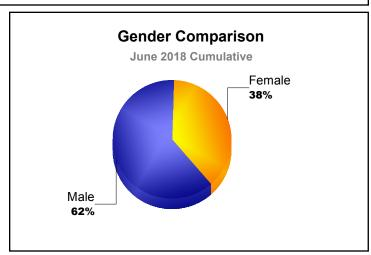
As of June 2018 Cumulative

Year	New Clubs	Dropped Clubs	Gain/ Loss Clubs	New Members	Charter Members	Reinstate Members	Transfer Members	Total Member Added	Total Members Dropped	Gain/ Loss Members
2013-2014	2	-1	1	95	46	7	0	148	-138	10
2014-2015	1	-3	-2	63	32	4	14	113	-174	-61
2015-2016	0	-2	-2	89	1	2	7	99	-88	11
2016-2017	0	-1	-1	65	0	1	3	69	-92	-23
2017-2018	0	-1	-1	74	2	2	10	88	-139	-51
Average	1	-2	-1	77	16	3	7	103	-126	-23









MBR0065 Page 1 of 1 8/27/2018 9:26:53AM